





Educational, Scientific and . for Open Educational Resources

United Nations . UNESCO Chair on Open Technologies



CREATIVITY IN SCHOOL EDUCATION

Presenter/Developer: Dr. Deepika Kohli **Mentor Dr. Ramesh Chandra Sharma**



Idea of the Course/Motivation behind

Current Scenario

It has been found that creativity is present in every human being with different forms and degree. Children express their self in many ways: novel and original responses, suggest unusual uses for different techniques etc. Therefore, it is the need of the time to explore such children and help them to develop creativity and contribute to the progress of nation.

Teaching Experience

Have been teaching special education, Inclusive education and understanding learners and learning process course to teacher trainees since 2009 where creativity is an important concept

My Wish to Explore Creativity

As OER developer and Virtual internship mentor, always wished to develop Open course on Inclusive Education.

Content Contribution

Contributed content on "Innovative Pedagogical Strategies for creative learners for the course entitled "Creativity and School Education" (State Open University)



present scenario

Need in the

Lack of knowledge and awareness among teacher trainees, teachers and teacher educators about the development and fostering Creativity among learners

Less practical use of various innovative strategies to unleash Creative among learners

OE4BW

Needed to implement the objectives of inclusive education or to create inclusive environment in the classroom

Needed to train teachers and teacher educators to use and to implement various innovative pedagogical strategies in the classroom to foster creativity

Needed to make teaching learning process effective and interactive

UN Sustainable Development Goals (SDG)



SUSTAINABLE GALS DEVELOPMENT GALS



Image Credit: https://www.un.org/sustainabledevelopment/blog/2015/12/sustainable-development-goals-kick-off-with-start-of-new-year/



Poster used to disseminate the information about the course





*RE-ACCREDITED 'A' GRADE AT 3.28 CGPA BY NAAC * RECOGNIZED BY NCTE & UGC UNDER SECTION 2(F) & 12(B) * COVERED UNDER 95% DEFICIT GRANT-IN-AID SCHEME BY GOVT. OF PUNJAB * PERMANENTLY AFFILIATED TO G.N.D.U. AMRITSAR

PRESENTS A 4-WEEK MASSIVE OPEN ONLINE COURSE CREATIVITY IN SCHOOL EDUCATION

A PART OF UNESCO INTERNATIONAL ONLINE MENTORING PROGRAMME

UNESCO CHAIR ON OPEN TECHNOLOGIES FOR OPEN EDUCATIONAL RESOURCES AND

OPEN LEARNING

OPEN EDUCATION™ for a BETTER WORLD

A COURSE BENEFICIAL FOR PRE-SERVICE AND IN-SERVICE TEACHERS IN SCHOOL/COLLEGE/ UNIVERSITY, TEACHER EDUCATORS, CURRICULUM PLANNERS & POLICY MAKERS, GRADUATE & POSTGRADUATE STUDENTS AND PARENTS

INSTRUCTOR & DEVELOPER



Dr.DEEPIKA KOHLI





COURSE BEGINS 15 MAY 2022 SIGN UP AT HTTP://CANVAS.INSTRUCTURE.COM/REGISTER OR JOIN USING CODE=WEM4KN Join Telegram: https://t.me/+nJJjzRL9d-ImZjI1

Course Objectives

FOSTERING CREATIVITY IS ONE OF THE MOST IMPORTANT FUNCTIONS OF THE PRESENT EDUCATION SYSTEM.

Cobjectives

After completing the course, the participants of this course were enabled to:-

Narrate the Concept and Characteristics of Creativity

Identify and assess Creative Learners

Equip teachers with different ways to Create Creativity Spaces to Unlock Creativity

Design and support a creative environment to integrate into the inclusive settings

Implement innovative strategies for teaching creative learners to develop and foster creativity

Acquaint learners with the Innovative Assessment Techniques





Target Group Profile

 $\dot{\mathbf{x}}$

Teacher Educators, Teacher Trainees, Research Scholars, Educators, Policy Planners, In-service School and College teachers who are willing to enhance their knowledge and skills in the area of inclusive education.





SOCIAL MEDIA TO CONNECT

Platform 1 80% engagement

Platform 2 15% engagement



Platform 3 5% engagement 1. Announcement

Section of the

CANVAS

2. Telegram group

3. Whatsapp and

Email



Course Delivery

Institutional Collaboration: Khalsa College of Education GT Road, Amritsar, Punjab (India)

Dates: May 15,2022 to June 15,202`2

Total Enrolments: 212

Duration of the course in terms of hours: 30 hours

Credits: 2 credits

Platform used: CANVAS LMS

Nature of the course: Self-Paced Massive Open Online Course (MOOC)

Course platform chosen: https://canvas.instructure.com/login/canvas

Course Page: Course Page: https://canvas.instructure.com/courses/4191770 CC Licence choosen: CC-By-SA



Course Modules

"









Number of Modules and Sub Sections : 4 Modules with Pre-Course Survey and Post feedback were developed. Module wise objective or learning outcomes were also framed.


Module 1	Creativity: Characteristics, Forms, Constituents and Creative Personalities	
Module 2	Assessment of Creativity- Innovative Techniques	
Module 3	Developing Creativity and Creative Thinking Skills – Improve imagination and visualization	
Module 4	Creative Spaces, Designing and supporting a Creative Environment in School	

Course Modules, Sub-modules and learning outcomes



Module	Торіс	Sub-Topic
Module 1	Creativity: Characteristics, Forms, Constituents and Creative Personalities	 1.1 Creativity- Concept 1.2 Creativity Vs. Intelligence 1.3 Characteristics of Creativity 1.4 Forms/Types of Creativity 1.5 Role and Importance of Creativity in the Classroom 1.6 Creativity- Different Terms 1.7 Most Creative Personalities of the World (Case Studies-their traits and work) 1.8 Creativity Myths

OE4BW[™]



Module 2 As

Assessment

of Creativity-

Innovative


Techniques

2.1 Can Creativity be assessed? **2.2 Measuring and Testing 2.3 Creativity-Identification of Creative Child 2.4 Creativity Assessment** Tool **2.5 Designing a Creativity** 2.6 Assessment Tool **2.7Innovative Techniques for Assessing Creativity** 2.8 Case Studies of Institutions Across the Globe

Using Innovative Assessment

Techniques





Module 3 Developing Creativity and Creative

Thinking

Skills

Improve

imagination


and

visualization

- 1. Promoting Students' Creativity
- 2. Embedding Creativity in the curriculum
- 3. Innovative Techniques to Enhance creativity
- 4. Role of Teacher in promoting and organizing the creative activities
- 5. Improving Imagination and Visualization

(Case Studies)





Module 4 Creative Spaces, Designing and supporting a Creative Environment in School

- **1. Creative Spaces-**Concept **2. Create Creativity Spaces to Unlock Creativity for** enhancing Learning 3. Design and support a creative environment 4. Most Creative
 - Institutions in the World (Case
 - **Studies)**



Material Used in the course

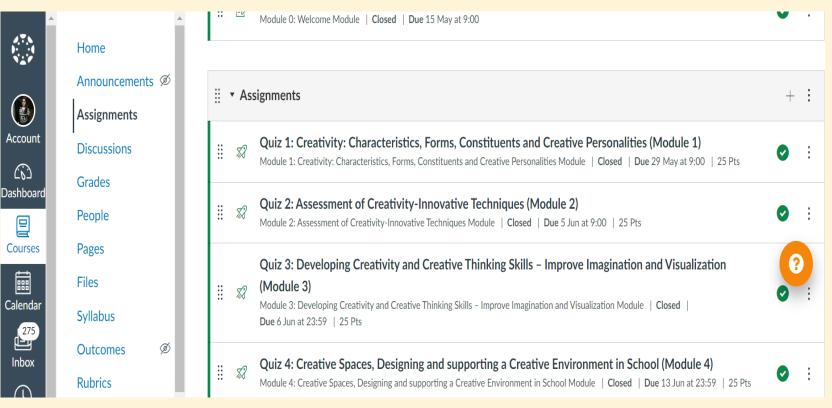
Self paced learning material, Videos, Brainstorming Activities, Quiz, exercises related to general knowledge related to the course, Some official documents, Games, Case Studies

Pre-Course Survey: https://forms.gle/LB1au6JyHALevgQD7

Post Feedback: https://forms.gle/pkK7wWd1ZvLAKYDq5



Assessment



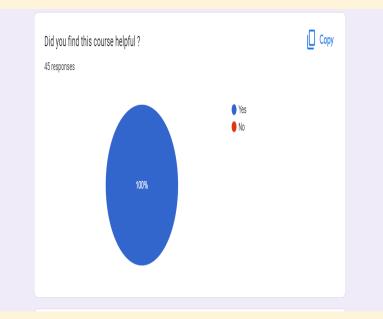


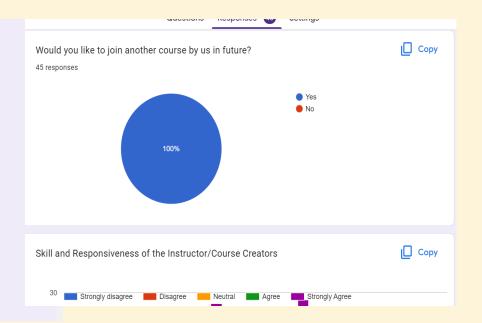
Discussion Forum and Activities

Discussion	ns: Creativity in School E 🗙 🛛 🔺 Sea	h results - Google Drive 🗙 🛛 🛅 Post-Course Feedback: Creativity 🗙 🖌 🕂		\sim	-	Ō
← → C a canvas.instructure.com/courses/4191770/discussion_topics				☆	*	
🙆 Home - Spr	ringer 🛛 🖉 Springer Journal Su 🧍	Springer Journal Su 🥱 Publication ethics 🔋 Online courses for 🚸 DIKSHA Custodian 🚸 VidyaDaan 🖗 Sign into : Na	ational			
A	A	✓ Discussions	Drdered	by rec	ent a	ictivity
	Home <u>Announcements</u> ダ Assignments	Activity-1 Assumption Busting All sections Last post at 23 Jun, 19:05	28 2	9		:
Account	Discussions Grades	Activity 3-Module 1 The Creative Spark – TED Talks All sections Last post at 23 Jun, 16:34	12 1	2		÷
Courses Courses	People Pages Files Syllabus	Activity 5: Module 4 - "Caves, Campfires, and Watering Holes" technique, 1 section Last post at 23 Jun, 16:18	7	7 C	Č	2
Inbox	Outcomes Ø Rubrics	Activity 4: Module 2-WKOPAY All sections Last post at 23 Jun, 14:42	22 3	7		:
History Commons	Quizzes Modules BigBlueButton	Activity-2 Module 1- Creative Flexibility Checklist – Elementary 1 section Last post at 23 Jun, 01:53	10 1	0		•



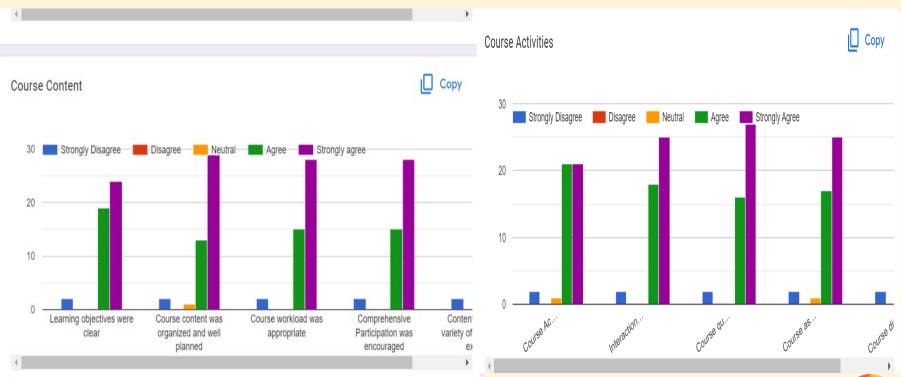
Feedback





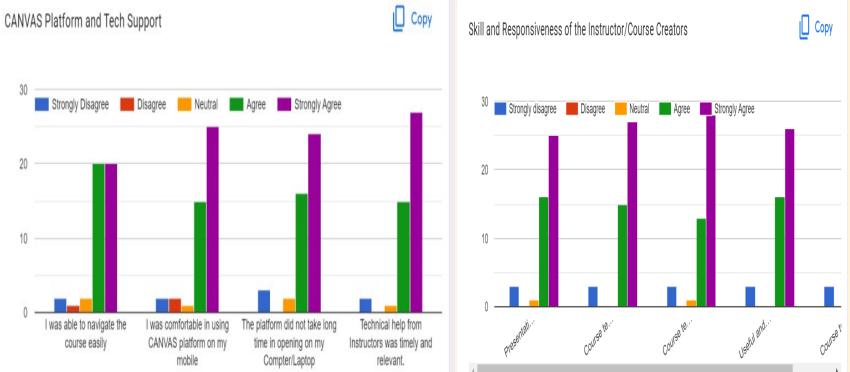


Feedback





Feedback





Challenges faced

Planning of day to day activities for the learners' participation

Arranging and organizing Content of the Modules

Motivating the learners to keep viewing the videos and content

Group activities



Thanks & Have a Great Time Ahead